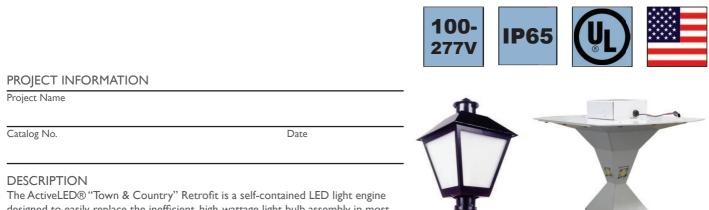
# **ActiveLED Town & Country**

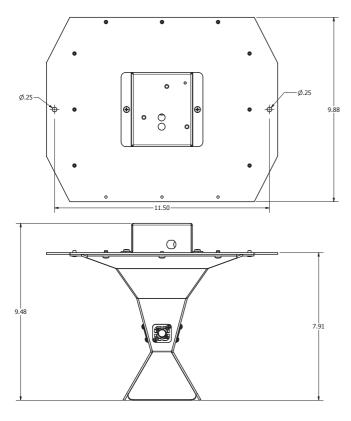
**RETROFIT SERIES** 



designed to easily replace the inefficient, high-wattage light bulb assembly in most existing GE Town and Country Exterior Post-Top fixtures, providing energy savings averaging 70-90%.

Applications include: Trails, Walkways, Campuses, Parking Areas and minor Streets.

### DIMENSIONS



# FEATURES

ActiveREST<sup>™</sup> Dimming Technology - Fixture may be automatically dimmed when full light levels are not required. EXAMPLE - Dimming level 40 equates to less than 9% of actual watts being consumed.

Town & Country Retrofit

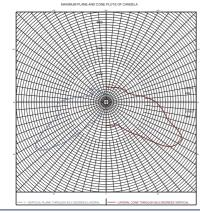
- ThermalDRAW™ Cooling Technology Patented cooling technology ensures LED components will equal or exceed warranty.
- An integreated fixture that easily replaces the inefficient light assembly in the GE Post Top light.
- Warranty 10 Year Warranty on LED elements, fixture housing, and LED Driver. See page 2 for additional warranty information.



Controls

LIGHT OUTPUT	WATTS	LUMENS per WATT	LIGHT COLOR (CCT)	
<b>2700</b> Im	<b>26</b> w	105 Im/W	<b>5,000</b> к	Energy Efficient Lighting

#### PHOTOMETRICS



# PERFORMANCE DATA

AMBIENT TEMPERATURES	0 HOURS	45,000 HOURS	90,000 HOURS
77°F (25°C)	1.00	0.99	0.99
104°F (40°C)	1.00	0.98	0.96
131°F (55°C)	1.00	0.96	0.92
140°F (60°C)	1.00	0.95	0.90

Projected Lumen Maintenance (TM-21)

NOTE: Calculated using data collected according to LM-80 lumen maintenance on the LED package.

#### **GENERAL SPECIFICATIONS**

Input Voltage	Auto-sensing, 100-277 Volts AC, 50/60 Hz; Auto-sensing, 300-480 Volts AC, 50/60 Hz
Input Power	24 LED Watts 26 Input Watts
Power Factor	PF: > 0.95
THD	Total Harmonic Distortion (THD) <20% (typical 9.9%)
Driver	Integral driver with integrated intelligent controls and integral heat sink
Operating Temperature	-58° F to 149° F (-50° C to 65° C)
Lumen Lifetime	L90/90K Hrs @ 60° C (90,000 Hrs with 90% Luminous Flux)

LED Optics	IP65 rated, thermally bonded LEDs. Patented thermal management mounting system
ССТ	2700K, 3000K, 3500K, 4000K, or 5000K
Housing	Sheet aluminum for enclosure and heat sinking parts, stainless steel hardware
Finish	Powder coated after fabrication
Dimensions	11.65" High, 9.8" Wide, 12.4" Long (29.6 cm x 24.9 cm x 31.4 cm)
Weight	3.3 lbs (1.5 Kg)

# WARRANTY

Ten (10) Year Warranty - LEDs, Fixture, and Driver shall conform to its published specifications under normal usage and operating conditions including "no light loss" of more than 10% at the end of the period. LEDs will produce at least 90% of their initial light output with no color shift after 90,000 hours of operation.

# ORDERING INFORMATION

Example: AFIT-TC-U-5024WH

### LISTINGS AND TESTS

cUL listed driver, UL 1598, CE, suitable for damp locations. RoHS compliant. IP65 Rated LM-79 and LM-80 info available. Conforms to FCC Part 15.19 Subpart B Class A. Made in USA - ARRA Compliant.

AFIT-TC -				WH
Series	Voltage	ССТ	Watts	Color
AFIT-TC ActiveLED Town & Country Retrofit	U 100-277 VAC, 50/60 Hz.	<b>50</b> 5,000K	<b>24</b> 24W LED,	<b>WH</b> White
	N None'	<b>40</b> 4,000K	26W Max	
	E 45/48 VDC Driver <sup>2</sup>	<b>35</b> 3,500K		
	H 300-480VAC 50/60 Hz	30 3,000K 27		
		2,700K		

<sup>1</sup> Requires remote driver. Consult factory <sup>2</sup> No AC Support.



**Energy Efficient Lighting and Controls** 

© 2016 ActiveLED, a division of Ringdale Industries®, Inc.. Because of continued product improvements, ActiveLED reserves the right to change specifications without notice. Ringdale®, ActiveLED®, ActiveLED Logo, and LightSPACE® are registered trademarks of Ringdale, Inc. 101 Halmar Cove | Georgetown, TX 78628 | 512-288-9080 | 512-288-7210 fax | ActiveLED.com